Date Project Part









NEMA **4X**

6P





Red / Blue Food Processing IP69K Luminaire

Lightweight & Easy to Install

FPX is available as a hardwired fixture, or as an integrated 3 or 4 pin Mini-Change receptacle for simple, reliable quick-connect and daisy chaining.

Three Available Colors

FPX comes standard in crisp, bright white. Red or blue is also available for poultry processing.

Low-Profile, Rounded Design =

The seamless, 2.5" rounded housing allows for water and debris to easily roll off during sanitization and wash down processes. FPX is a National Sanitation Foundation (NSF) certified product.

Superior Waterproof, Chemical & Impact Resistance

Seamless co-polyester housing provides IP68/69K protection and effectively prevents debris intrusion and build up. Specialized for superior chemical and impact resistance to withstand high-temperature, high-pressure washdown (1500 PSI) during daily sanitization processes.

Compact, High Output LEDs

Engineered to meet the stringent lighting level requirements set forth by the USDA for inspection areas.

From a three-foot mounting height, FPX provides 290 footcandles, a 90 CRI option and outputs up to 20,000 lumens.

PERFORMANCE SUMMARY

Delivered Light Output: Up to 20,000 lumens

Illuminance: 290 FC at 3' Efficacy: 130+ LPW

CRI: 85+ CRI (Standard) 90+ CRI Available

CCT: 5000K & 4000K (Contact factory for custom CCT)

Available Colors: White (standard), red or blue

Lifetime: 140,000 Hours at 25°C

Warranty: 5 Years

Mounting: Cable/chain, surface or wall

Lens: Diffused (standard)

IP Protection Class: IP68, IP69K

Temperature Rating: Operable in temperatures -40°C to 55°C

Voltage: 120-277 VAC Input (Contact factory for custom voltage)

Power Factor: 0.9 nominal

Surge Protection: Built-in 4KV

Total Harmonic Distortion: < 20%

FIXTURE SPECIFICATIONS

Construction & Materials

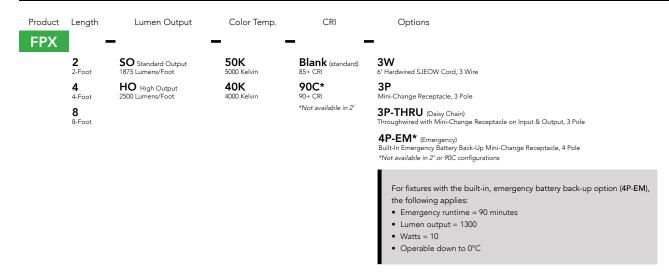
- Proudly engineered and manufactured in America:
 - Buy American Act (BAA) compliant
 - Build America, Buy America Act (BABAA) compliant
- 316 SS brackets and hardware
- Patented coextruded copolyester and aluminum housing
 - Seamless polymeric outer shell
 - Internal aluminum heat sync
- Glass free, rounded housing for water & debris roll off
- Able to withstand 1500 PSI at 276°F for sanitation washdown

Regulatory Qualifications

- Meets USDA lighting requirements
- cULus Listed
- IP68/IP69K Certified
- IK10 Impact Certified
- NSF Rated
- NEMA 4X, NEMA 6P Rated

REV: 092

ORDERING INFORMATION



LUMEN & POWER DATA

| Length & Output | Lumens | Wattage | Amps @ 120V | Amps @ 277V |
|-----------------|--------|---------|-------------|-------------|
| FPX2-SO | 3,750 | 28 | 0.23 | 0.10 |
| FPX2-HO | 5,000 | 38 | 0.32 | 0.14 |
| FPX4-SO | 7,500 | 55 | 0.46 | 0.20 |
| FPX4-HO | 10,000 | 75 | 0.64 | 0.27 |
| FPX8-SO | 15,000 | 110 | 0.92 | 0.40 |
| FPX8-HO | 20,000 | 150 | 1.25 | 0.54 |

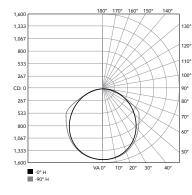
PHOTOMETRY

FPX Series

Based on DTC Report Test #: 14404-T

Fixture photometry has been conducted by a NVLAP accredited testing laboratory in accordance with IESNA LM-79-08. IESNA LM-79-08 specifies the entire luminaire as the source resulting in a fixture efficiency of 100%.

Polar Candela Distribution



Zonal Lumen Summary

| Zone | Luminaire |
|-------|-----------|
| 0-30 | 24.8% |
| 0-40 | 40.5% |
| 0-60 | 71.1% |
| 0-90 | 95.8% |
| 0-180 | 100% |

CABLING

An accompanying cable is required for mini-change receptable fixture options: 3P, 3P-THUR and 4P-EM.

| Cable | Туре | Wire | End-to-end Length | Fixture-to-fixture Length |
|---------------|--------|--|-------------------|---------------------------|
| FPX-JMP-1-3P | Jumper | 3 Pole, 16 AWG, Yellow | 12.625" | 11.875" |
| FPX-JMP-3-3P | Jumper | 3 Pole, 16 AWG, Yellow | 37.5" | 36.75" |
| FPX-JMP-6-3P | Jumper | 3 Pole, 16 AWG, Yellow | 74.125" | 73.375" |
| FPX-LDR-6-3P | Leader | 3 Pole, 16 AWG, Yellow | 6′ | - |
| FPX-LDR-20-3P | Leader | 3 Pole, 16 AWG, Yellow | 20′ | - |
| FPX-LDR-6-4P | Leader | 4 Pole, 16 AWG, Yellow (Emergency Option) | 6' | - |

MOUNTING

All fixture models have a cable/chain mount option incorporated into the end-cap (the actual cable/chain is not included). Other mounting options (kits) must be ordered separately.

| Part Number | Description |
|--------------|---|
| MNT-G2-SM | Kit of (2) Surface Mount Stainless Steel Bands |
| MNT-G2-WM-45 | Kit of (2) 45° Wall Mount Stainless Steel Bands |







Wall Mount

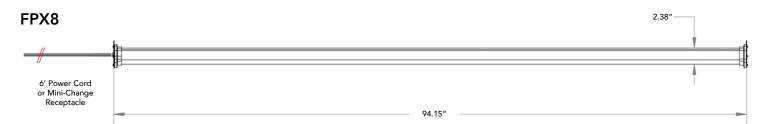


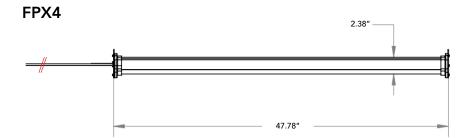
Surface Mount

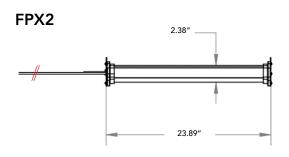
Surface Mount Assembly

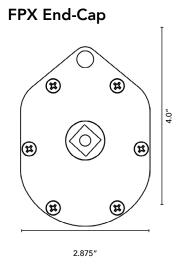
Cable/Chain Mount

DIMENSIONAL DRAWINGS









ggled.net